# Westpac NZ Kids and Money Report

Findings



October 15, 2013

# **Key Findings**

- 65% of New Zealand children aged 4 18 have no have weekly savings
- Australian children have stronger gender roles with chores than NZ kids
- NZ children who live in provincial or rural areas are more likely to have a bank account and a better understanding of the value of money than children who live in the major cities



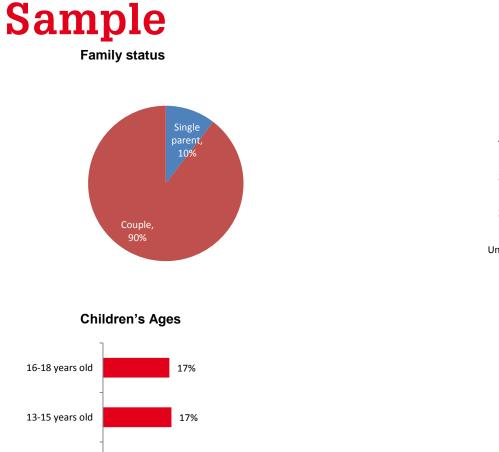
# Methodology

Survey of 540 Westpac customers:

- -- All with children aged 4 18 years
- -- Survey conducted August and September 2013
- -- 4% margin of error to Westpac customer population
- -- Online survey through the Westpac Customer Voice Panel
- -- Results compared to an Australian survey by Westpac with a sample of 1,001 people

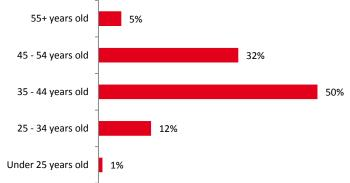


: 3

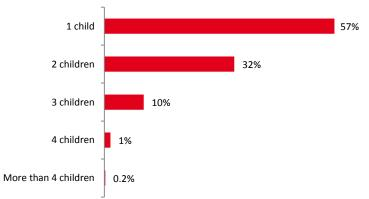


49%

Parent's Ages



Number of children





: 4

6-12 years old

4-5 years old

18%

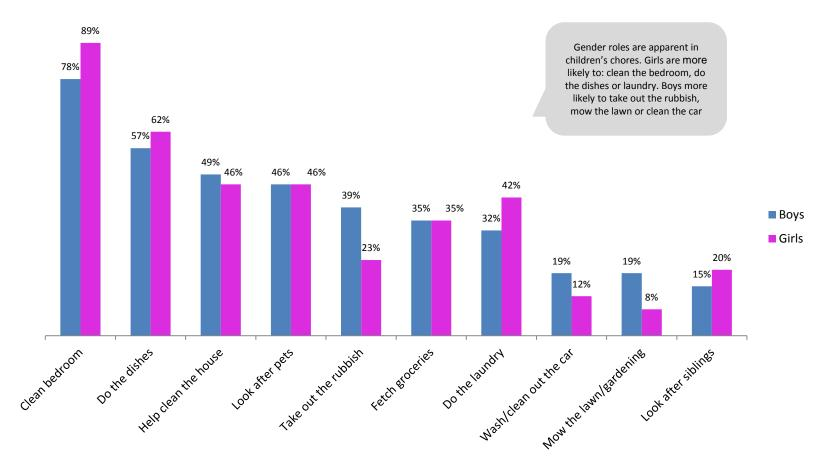
### **Results**



October 15, 2013

# **Key Findings**

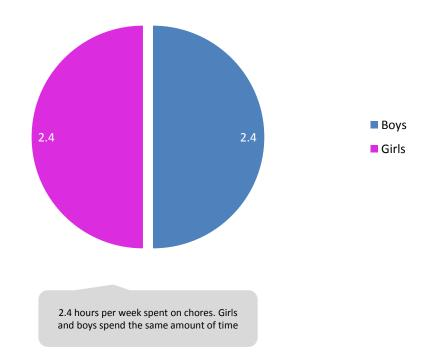
Chores Children Usually do





### **Time Spent on Chores**

Hours per Week Children Usually Spend on Chores



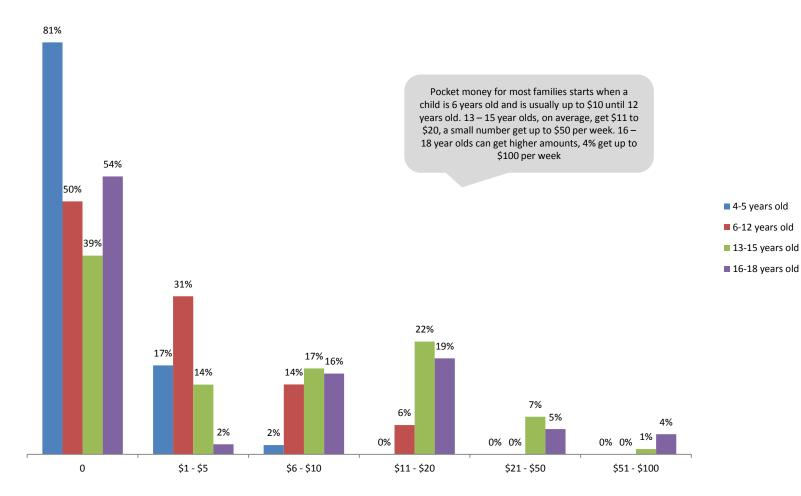


: 7

10/9/2013

### **Pocket Money**

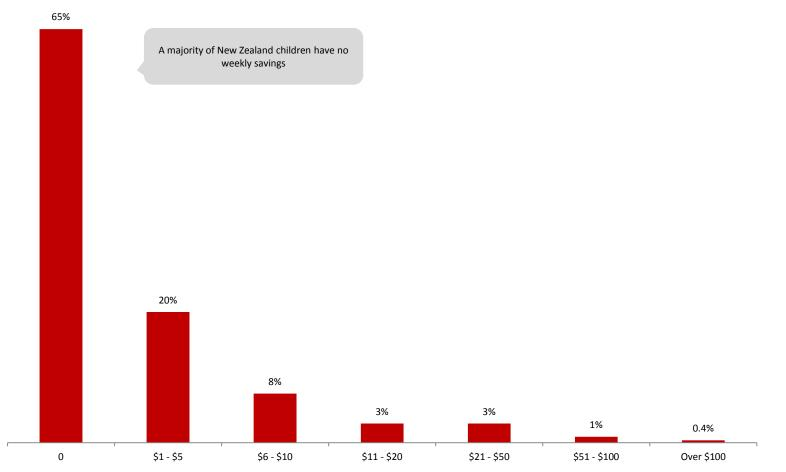
#### **Children's Weekly Pocket Money**





# Savings

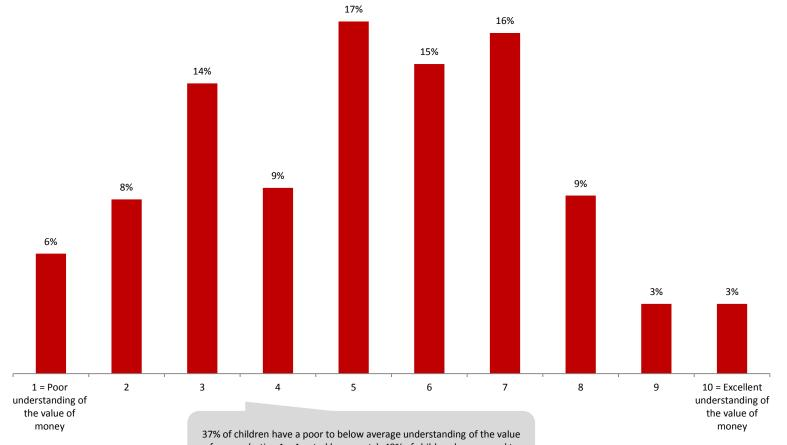
#### Children's Weekly Savings





## Value of Money

Children's Understanding of Value of Money



37% of children have a poor to below average understanding of the value of money (rating 1 - 4, rated by parents). 48% of children have a good to excellent understanding of the value of money (rating 6 - 10).

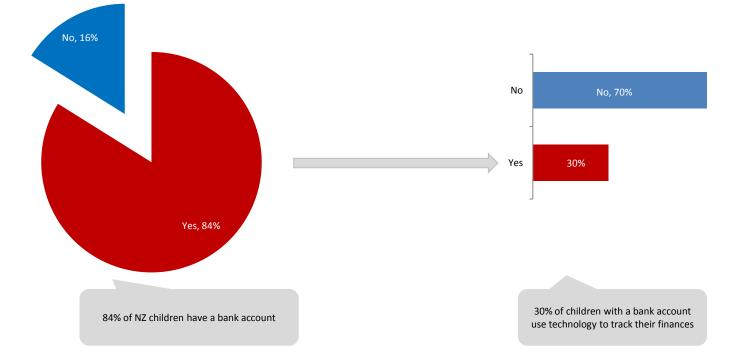


10/9/2013

## **Bank accounts and tracking finances**

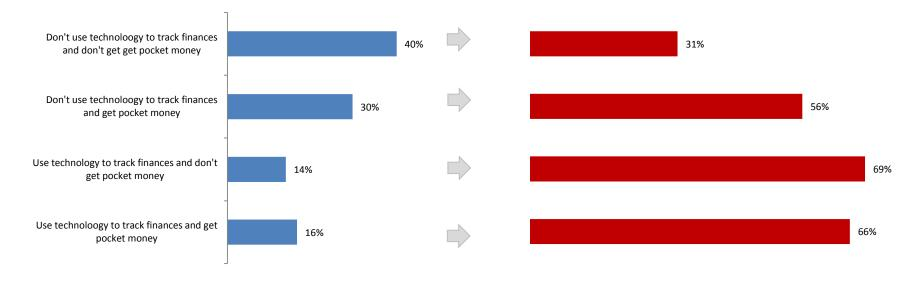
#### Children have bank account

Children Use technology to Track Finances [e.g. smartphone, PC, laptop]





## Pocket money, tech and value of money



Exposure to money

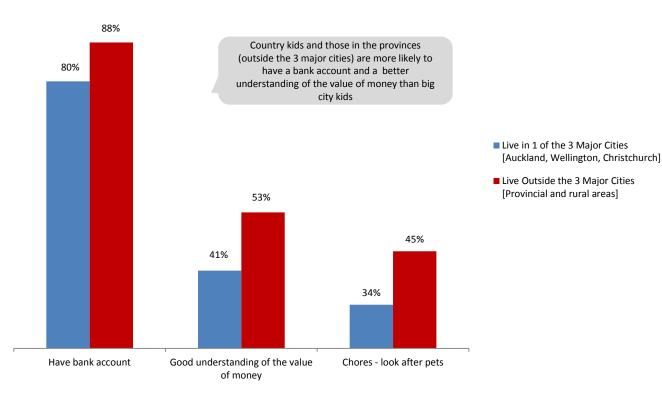
Children with more regular exposure to money are far more likely to have a better understanding of it – via regular pocket money or tracking finances with technology

Good understanding of value of money



# **Regional differences**

#### Three significant regional differences





: 13

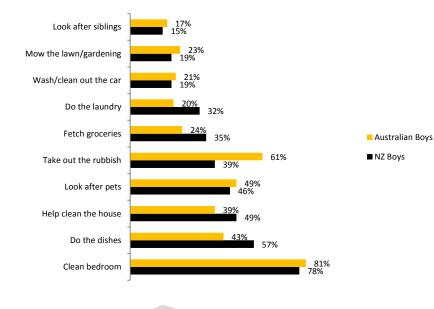
### NZ vs Australia



October 15, 2013

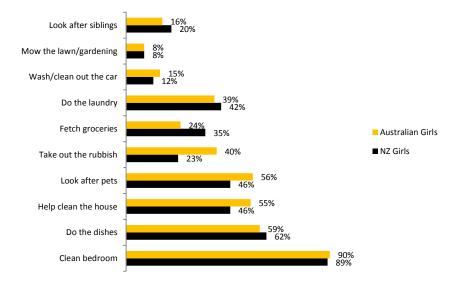
### Chores

Chores Boys usually do



Australia boys do more outdoor work like taking out rubbish and mowing lawn; and less inside work like doing dishes, cleaning the house, doing laundry

#### Chores Girls usually do

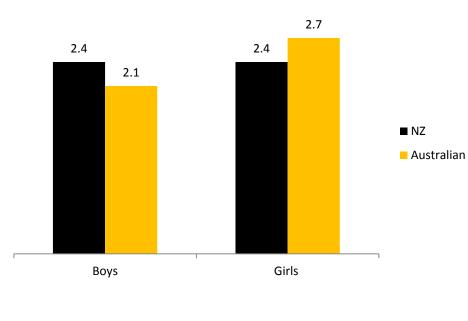


Looking at just significant differences – Australian girls appear to do more chores – helping clean the house, looking after pets, taking out the rubbish. NZ girls have just one significantly higher area, fetching groceries



## **Time spent on chores**

Hours per Week Children Usually Spend on Chores



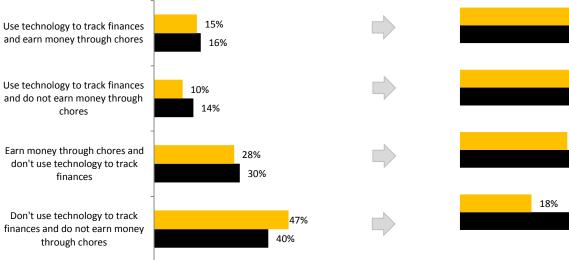
Australia boys spend less time on chores while the girls spend more time than New Zealand children



: 16

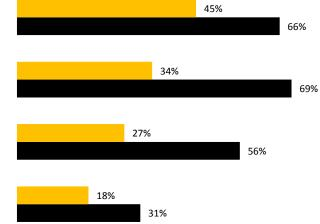
10/9/2013

## Pocket money, tech and value of money



#### Exposure to money

Good understanding of value of money



\*Note: in Australia they looked at children earning money through chores and technology to track finances (yellow bars above). In New Zealand there is a slight difference where we have looked at pocket money and use of technology to track finances (black bars above)

> In both countries, children with more exposure to money – pocket money, earning it through chores and / or tracking finances with technology – are far more likely to have a better understanding of the value of money



Thank you